ABS PIRANHA SUBMERSIBLE GRINDER PUMP 08 to 110



ABS submersible pumps for problem-free pumping of sewage containing faecal matter in pipe lines from 11/4" (DN 32).

Applications

The Piranha submersible pumps have been designed for effective and economical dewatering tasks using discharge lines of small diameter in private, municipal and industrial areas.

- For sewage removal from living units and houses in scattered settlements where the laying of a conventional sewer would be too expensive, or where large ground undulations are present or where it is only possible to lay pipe lines of small diameter.
- For sewage removal from motorway resting sites, communal buildings and for renovation of buildings or parts of a city.
- For use in slaughter houses, food processing plants, paper factories, agriculture and similar areas.
- Piranha 08 and 09 are specially designed for private and domestic applications.

Medium Pumped

Faecal matter and heavily polluted sewage, max. medium temperature: continuous operation = 40 °C or if unit is submerged, short term to 60 °C (max. 5 minutes).

Construction

The water pressure tight encapsulated fully flood proof motor and the pump section form a compact robust unit construction.

Motor

Three phase 400 V 3 or single phase 220-240 V, 50 Hz, 2-pole (2900 min $^{-1}$) or 4-pole (1450 min $^{-1}$), insulation class F, protection type IP 68, cooled by amply dimensioned cooling areas. Other voltages and units suitable for 60 Hz operation are also available. Motor in explosive proof version type EEXd IIB T4 and FM/CSA.

Bearings

The motor shaft is supported in lubricated-for-life ball-bearings.

Shaft sealing

Between motor and hydraulic section by means of high quality sealing unit using a silicon carbide mechanical seal, independent of direction of rotation and resistant to temperature shock, motor side: Lip seal oil lubricated.

Discharge

Piranha 08 and 09 = G 11/4" internal thread Piranha S10 to S26 and M30 = G 11/4" with oval flange Piranha M55 to M110 = DN 50 with DIN-flange

Shredding System consisting of spiral bottom plate with stationary cutter ring with cutting edges and a shredding rotor located before the impeller for optimum blockage-free running.

TCS-Thermo-Control-System

By means of thermal sensors in the stator to give a warning and to switch off the motor in the event of excessive temperatures occurring (optional on Piranha-S non-Ex).

DI-System

For seal monitoring consisting of an electrode in the motor and oil chamber which gives an optical and/or acoustical inspection indication should leakage at the shaft sealing occur (optional on Piranha-S; not in oil chamber on Ex version).

Materials

Motor housing	Cast Iron EN-GJL-250
Rotor shaft	Stainless Steel 1.4021 (AISI 420)
Volute, impeller*	Cast Iron EN-GJL-250
Fasteners	Stainless Steel 1.4401 (AISI 316)

*Polyamide for Piranha 08



- ☐ Unique ABS Piranha shredding system capable of shredding cloths and plastic bags
- ☐ For the pumping of wastewater containing sewage, offal, organic and industrial effluent
- ☐ Piranha 10/4 to 110/2 fitted with modular AS and AFP motors
- □ Low installation costs
- ☐ Advantage of small discharge lines from 11/4" (DN 32)
- ☐ Installations are possible where large ground undulations are present
- ☐ Piranha 08 and 09 use modular MF motor
- ☐ Standard and Ex-versions available (Piranha 10 to 110)
- ☐ Piranha 08 and 09 do not need a control box as capacitor or relay in upper lid



ABS PIRANHA SUBMERSIBLE GRINDER PUMP 08 TO 110

Technical Data

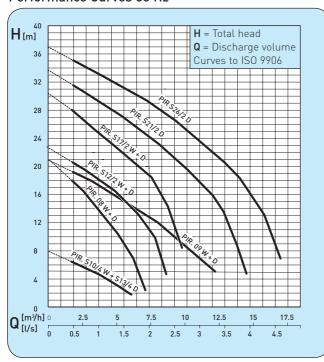
Туре		Dischar	ge	Moto	or powe	er* Speed at	Rated voltage	Rated current	Cable type*		eight***
Std. and Ex Version	KS	Internal thread	DN	P ₁ kW	P ₂ kW	50 Hz min ⁻¹	V	Α	std	ex	kg
Piranha 08 W (no ex version)		G 11/4"	32	1.4	1.0	2900	220–240~ single phase	6.4	[4]	-	18
Piranha 08 D (no ex version)		G 11/4"	32	1.34	1.0	2900	400 three phase	2.7	(5)	-	18
Piranha 09 W (no ex version)		G 11/4"	32	2.6	1.8	2900	220-240~ single phase	11.6	[4]	-	23
Piranha 09 D (no ex version)		G 11/4"	32	2.6	2.0	2900	400 three phase	4.6	(5)	-	23
Piranha S10/4 W****		G 11/4"	32	1.7	1.0	1450	220-240~ single phase	7.5	[1]	(2)	32
Piranha S12/2 W****		G 11/4"	32	1.8	1.2	2900	220-240~ single phase	8.2	[1]	(2)	32
Piranha S12/2 D		G 11/4"	32	1.7	1.2	2900	400 three phase	3.3	[1]	(2)	32
Piranha S13/4 D		G 11/4"	32	1.9	1.3	1450	400 three phase	3.6	[1]	(2)	32
Piranha S17/2 W****		G 11/4"	32	2.4	1.7	2900	220–240~ single phase	10.6	[1]	(2)	32
Piranha S17/2 D		G 11/4"	32	2.3	1.7	2900	400 three phase	4.0	[1]	(2)	32
Piranha S21/2 D		G 11/4"	32	2.8	2.1	2900	400 three phase	4.8	[1]	(2)	37
Piranha S26/2 D		G 11/4"	32	3.4	2.6	2900	400 three phase	5.6	[1]	(2)	40
Piranha M30/2 D		G 11/4"	32	3.7	3.0	2900	400 three phase	6.2	(2)	(2)	53
Piranha M55/2 D			50 DlN-Flange	6.5	5.5	2900	400 three phase	10.4	(3)	(3)	76
Piranha M70/2 D			50 DlN-Flange	8.3	7.0	2900	400 three phase	13.6	(3)	(3)	77
Piranha M85/2 D			50 DlN-Flange	10.1	8.5	2900	400 three phase	17.2	(3)	(3)	78
Piranha M110/2 D			50 DlN-Flange	13.3	11.0	2900	400 three phase	21.1	(3)	(3)	80

^{*} P_1 =Power taken from the mains; P_2 = Power at the motor shaft

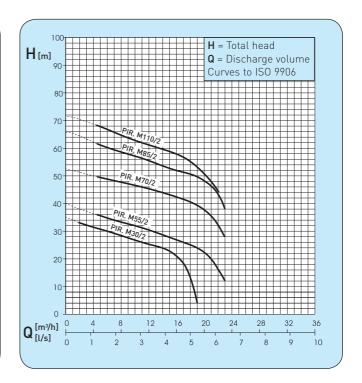
The recommended start time for the motors is 2 seconds.

Motor type	Start capacitor	Run capacitor
S10/4W	125-160µF	40μF (2x20μF)
S12/2W.S17/2W	125-160uF	30uF

Performance Curves 50 Hz







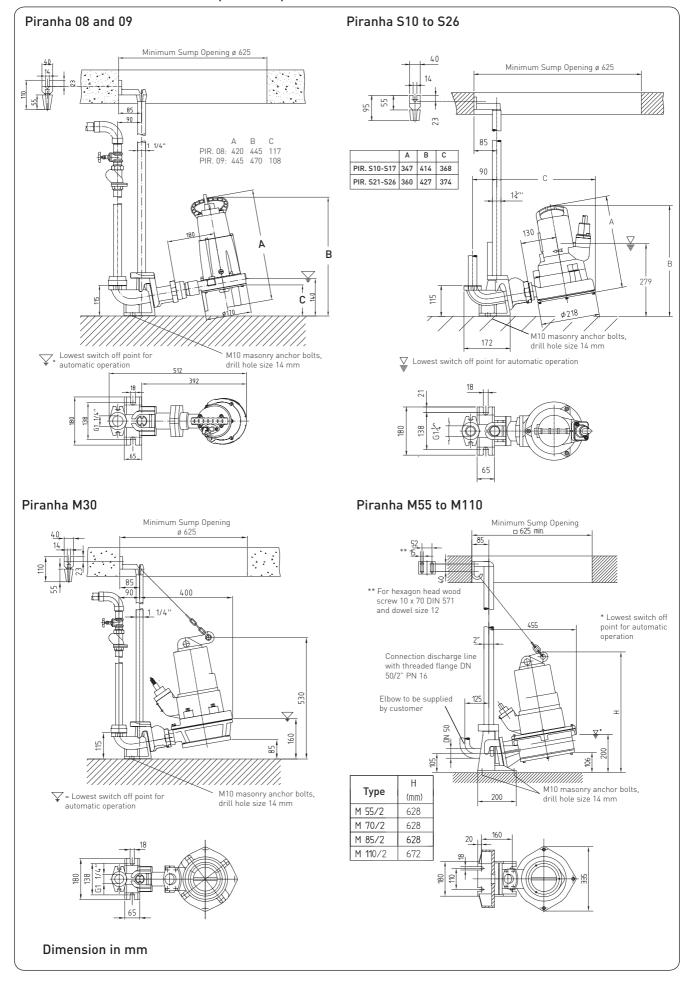
^{**}Special rubber compound cable with free cable ends: (1) 4G1.5; (2) 7G1.5; (3) 10G1.5; (4) 3G1.0; (5) 4G1.0

^{***}Weight with 10 m of cable

^{****}Start and Run capacitor required in addition unless purchased with control panel.

ABS PIRANHA SUBMERSIBLE GRINDER PUMP 08 TO 110

Dimensions and Installation Examples (with pedestal)



210065 GB 05.2007 ABS reserves the right to alter specifications due to technical developments.

ABS PIRANHA SUBMERSIBLE GRINDER PUMP 08 TO 110

Accessories

Fix	Part No.			
	Piranha 08 and 09			
0	Pedestal (EN-GJL-250) G 1¼" supplied complete with fixing bolts	G 1¼ "		62325007
0	Adapter			13770011
	Piranha S10 to S26 and M30			
0	Pedestal (EN-GJL-250) G 1¼", supplied complete with fixing bolts	G 1¼"		62320674
0	Guide tube (steel, galv.) also for Piranha 08 and 09	11⁄4"	1 m 2 m 3 m 4 m 5 m	31380007 31380008 31380009 31380010 31380011
	Piranha M55 to M110			
$\overline{\bigcirc}$	Pedestal (EN-GJL-250) G 2", supplied complete with	DN 50 (2 fixing bolts	"]	62320660
0	Guide tube (steel, galv.)	2"	1 m 2 m 3 m 4 m 5 m 6 m	31380001 31380002 31380003 31380004 31380005 31380006
0	Chain kit (steel, galv.) including shackle	3 m 4 m 6 m 7 m		61265065 61265093 61265069 61265096
0	Ball type non-return valve (EN-GJL-250) with 2 x internal thread	G 1¼" G 1½" G 2"		61400525 61400526 61400527
0	Shut off valve (brass) with internal thread	G 1¼" G 1½" G 2"		14040005 14040006 14040007

Tra	ansportable Applications Description (Material)	and Connection t Size	to Tank Part No.		
	Piranha S10 to S26 and M30				
0	Threaded flange (EN-GJL-250)), oval G 1¼"	61180512		
0	Ground support ring (St 37) supplied complete with fixing				
0	Fixed coupling (brass) GEKA with external thread				
0	Hose coupling with nozzle, outer dia. = 34 mm	G 1¼" m	15020018		
0	Ball-type non-return valve (EN-GJL-250) with 2 x internal thread	G 1¼" G 1½" G 2"	61400525 61400526 61400527		
	Horizontal Tank Connection (Piranha S10 to S26)			
0	Pump with built-on flange on the suction side DN 150/PI	ump with built-on flange Req n the suction side DN 150/PN 16 to DIN 2633			
0	Head support (EN-GJL-250) with vibration damping	Piranha S12/S26 Piranha M30-M110	61820078 61820041		

